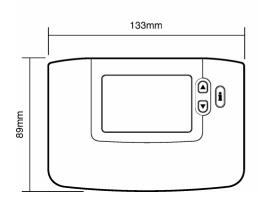

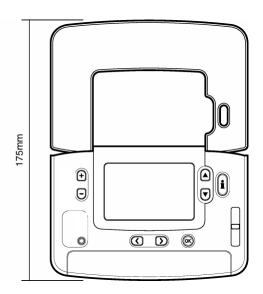

DIMENSIONS







INSTALLATION



LOCATION

The *CM901* thermostat is the control element of the heating / cooling system and, therefore, MUST be located in a position with good air circulation, at average room temperature and on an inside wall 1.5 metres above the floor level. Do not position the *CM901* thermostat near sources of heat (radiators, hot air vents, TV or lights), near doors or windows, or in direct sunlight.

MOUNTING

The *CM901* thermostat can be mounted directly on the wall surface or on an electrical wall-box.

WIRING

The *CM901* thermostat is designed for fixed wiring only and must be installed in accordance with the latest I.E.E. regulations. Ensure the wiring connection to the supply is via a fuse rated at no more than 8 amps and a Class "A" switch (having contact separation of at least 3 mm in all poles).

IMPORTANT

- 1. The installer must be a trained service engineer
- 2. Disconnect the power supply before beginning installation